

C-STORE LIGHTING







4C/6C | 4 & 6 INCH CYLINDERS

- Compact or standard heights with direct or direct/indirect illumination
- Open, flush, and regressed lens trim options
- Cable, pendant, power cord, wall and surface mount



MX | 2 & 4 INCH AMBIENT

- Flat, glowing edge, drop and regressed lenses
- Suspended, recessed, wall and surface mount
- Fully illuminated 90° corners
- Specifiable to the inch






4D/6D | 4 & 6 INCH DOWNLIGHTS

- IC-rated, new construction and remodel
- ENERGY STAR[®] certified, Title 24 | JA8 compliant
- Vandal-resistant and non-conductive shower trim options
- Available on QuickShip

LT TROFFER

- 1x4, 2x2, and 2x4 sizes
- Diffuse lens provides smooth illumination
- Surface mount kit preserves continuity
- Available on QuickShip



LRX 2, 3, 4 & 5 INCH LINEAR

- High-performance, seamless illumination at an unbeatable value
- Lift and shift lens for simple installation
- Grid or hardpan ceilings



VW | WALL PACK

- Two distinct styles in two sizes
- Illuminate walkways and entryways
- Uplight and downlight applications
- Available on QuickShip



H.E. WILLIAMS, INC. 831 West Fairview Ave | Carthage, MO 64836 417-358-4065

hew.com

Rev.09/18/24